Camissa Islamic Global Equity Feeder Fund May 2023

Date of issue: 12 June 2023



Risk/return profile Unconstrained, actively-managed, pure equity fund High equity fund pursuing marketpursuing strong beating returns capital gains, within Medium equity Return expectations prudential fund pursuing Islamic constraints meaningful real Low equity fund returns with low Global pursuing moderate volatility **Equity FF** real returns with strong capital protection

This is a feeder fund and will be fully invested in the dollar-denominated Camissa Islamic Global Equity Fund, which invests in a diversified portfolio of international equity securities, subject to the statutory investment limitations. The underlying investments will comply with Shariah requirements as prescribed by the Accounting & Auditing Organisation for Islamic Financial Institutions (AAOIFI) and will not invest in any interest-bearing instruments.

Medium - high

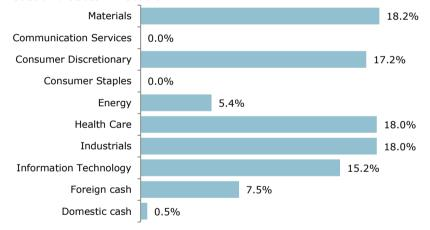
High

Low - medium

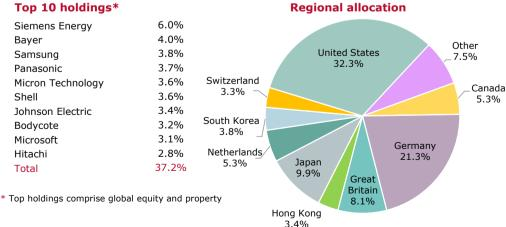
Asset and sector allocation

Low

Risk:







- TER (total expense ratio) = % of average NAV of portfolio incurred as charges, levies and fees in the management of the portfolio for the rolling three-year period to 31 March 2023. A higher TER does not necessarily imply a poor return, nor does a low TER imply a good return. The current TER may not necessarily
- TC (transaction costs) are unavoidable costs incurred in administering the financial products offered by Camissa Collective Investments and impact financial product returns. It should not be considered in isolation as returns may be impacted by many other factors over time including market returns, the type of financial product, the investment decisions of the investment manager and the TER. This is also calculated on the rolling three-year period to 31 March 2023.



Portfolio Manager Abdul Davids BCom (Accounting), CFA

A Shariah-compliant fund that aims to achieve optimum risk adjusted total returns by providing investors with exposure to an international collective investment scheme portfolio comprising a diversified mix of global equity and equity-related securities.

This fund is suitable for

Muslim investors who are in their wealth accumulation phase, seeking a randdenominated Shariahcompliant portfolio of international equities. Investors would be able to withstand short-term market fluctuations in pursuit of maximum capital growth over the long term.

Invest with us

Contact your financial adviser or

Visit our website

www camissa-am com

Call Client Services

0800 864 418

Email

clientservice@camissa-am.com

Fax

088 021 671 3112

Fees and charges

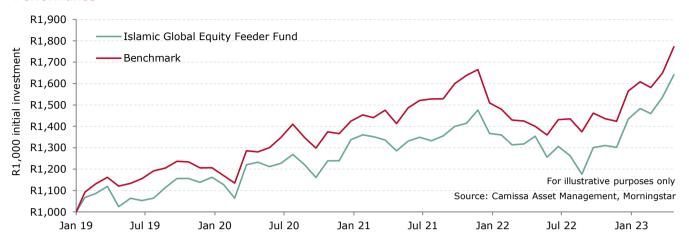
(excl VAT)		
Initial fee		0.00%
Financial adviser fee	max	3.00%
Ongoing advice fee	max	1.00% pa
Management fee		1.35% pa

1.89% TER1 TC^2 0.13%

Camissa Islamic Global Equity Feeder Fund May 2023



Performance¹



Annualised performance	Fund	Benchmark ²	Outperformance	Highest#	Lowest#
1 year	21.2%	26.6%	-5.4%	10.6%	-7.3%
2 years	13.0%	12.0%	1.0%	10.6%	-7.4%
3 years	10.0%	11.4%	-1.4%	14.6%	-7.4%
Since inception	12.1%	15.9%	-3.8%	14.6%	-8.4%

Risk statistics	Fund	Benchmark
Annualised deviation	16.2%	14.3%
Maximum gain 	17.2%	17.9%
Maximum drawdown	-20.3%	-18.4%
% positive months	61.5%	59.6%

[◆] Consecutive months of change in the same direction

R925.92 million **Fund size** 163.73 cpu

Benchmark Global Equity General funds mean Global Equity General funds **ASISA** category

Launch date 9 January 2019

Income distributions

31 December 2022 0.00 cpu 30 June 2022 0.09 cpu

Investment minimum

Lump sum R20,000 No dehit orders

Trustee Melinda Mostert

Head: Standard Bank Trustee Services melinda.mostert@standardbank.co.za

Portfolio Manager

Abdulazeez Davids - Abdul joined Camissa in 2008 and is Head of Research. Previously he was with Allan Gray as an investment analyst and portfolio manager.

Fund registration no (ISIN)

ZAE000265831

Shariah advisory and supervisory board members

Mufti Zubair Bayat Mufti Ahmed Suliman Maulana Muhammed Carr

Pricing: All funds are valued and priced at 15:00 each business day and at 17:00 on the last business day of the month. Forward pricing is used. The deadline for receiving instructions is 14:00 each business day to ensure same day value. Prices are published daily on our website.

The Camissa unit trust fund range is offered by Camissa Collective Investments Limited (RF) (Camissa), registration number 2010/009289/06. Camissa is a subsidiary of Camissa Asset Management (Pty) Limited [a licensed financial services provider (FSP No. 784)], the investment manager of the unit trust funds. Camissa is a member of the Association for Savings and Investment SA (ASISA) and is a registered management company in terms of the Collective Investment Schemes Control Act, No 45 of 2002.

Unit trusts are generally medium to long-term investments. The value of units will fluctuate and past performance should not be used as a guide for future performance. Camissa does not provide any guarantee either with respect to the capital or the return of the portfolio(s). Foreign securities may be included in the portfolio(s) and may result in potential constraints on liquidity and the repatriation of funds. In addition, macroeconomic, political, foreign exchange, tax and settlement risks may apply. However, our robust investment process takes these factors into account. Unit trusts are traded at ruling prices and can engage in scrip lending and borrowing. Exchange rate movements, where applicable, may affect the value of underlying investments. Different classes of units may apply and are subject to different fees and charges. A feeder fund is a portfolio that invests in a single portfolio of a collective investment scheme, which levies its own charges and which could result in a higher fee structure for the feeder fund. A schedule of the maximum fees, charges and commissions is available upon request. Commission and incentives may be paid, and if so, would be included in the overall costs. Camissa has the right to close the portfolio to new investors in order to manage it more effectively in accordance with its mandate. Additional information is available free of charge on our website or from Client Service.

[#] Highest and lowest monthly fund performance during specified period Performance is quoted from Morningstar as at month-end for a lump sum investment using Class A Net Asset Value (NAV) prices with income distributions reinvested (income is reinvested on the reinvestment date). NAV refers to the value of the fund's assets less the value of its liabilities, divided by the number of units in issue. Performance figures are quoted after the deduction of all costs incurred within the fund. Individual investor performance may differ as a result of initial fees, the actual investment date, the date of reinvestment and dividend withholding tax. All performances are annualised (ie the average annual return over the given time period). Actual annual figures are available on request from Client Service.